


PhonicsGarden.com

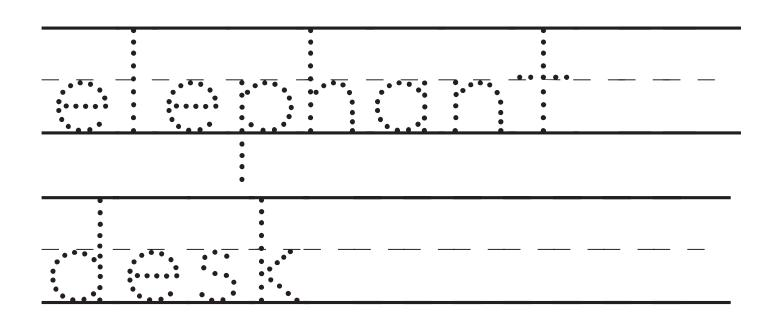
Phonics

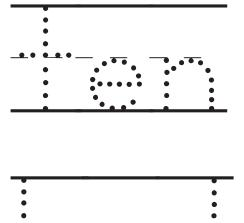


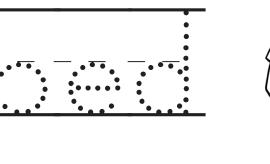
dress, ten men, chest, bread, elephant, desk, bed, deck, belt, den, bell, shell, elk, egg



Trace words below containing the sound /e/.









Phonics Garden.com	Date:
Trace the dotted lines on the letter E. Th	nen write your own E next to it! Repeat.
Write the letter E in the space below.	Circle all the letter E in the words below.
	red ten
	men egg
en_	men egg bell help

Draw other things that have the /e/ sound in their names.



Circle all the letter /Ee/ you can find.

Higglety, pigglety, my black hen, She lays eggs for gentlemen. Gentlemen come every day To see what my black hen doth lay. Sometimes nine, and sometimes ten. Higglety, pigglety, my black hen.






HOMFWORK

PhonicsGarden.com

Date:



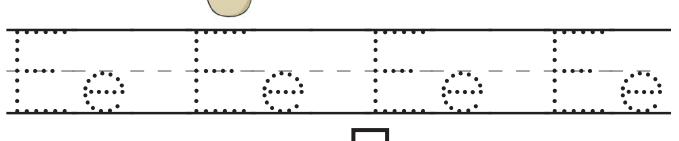


Date:__

Help the hen get to its egg. Draw a path from the hen to the egg by following the letter Ee.

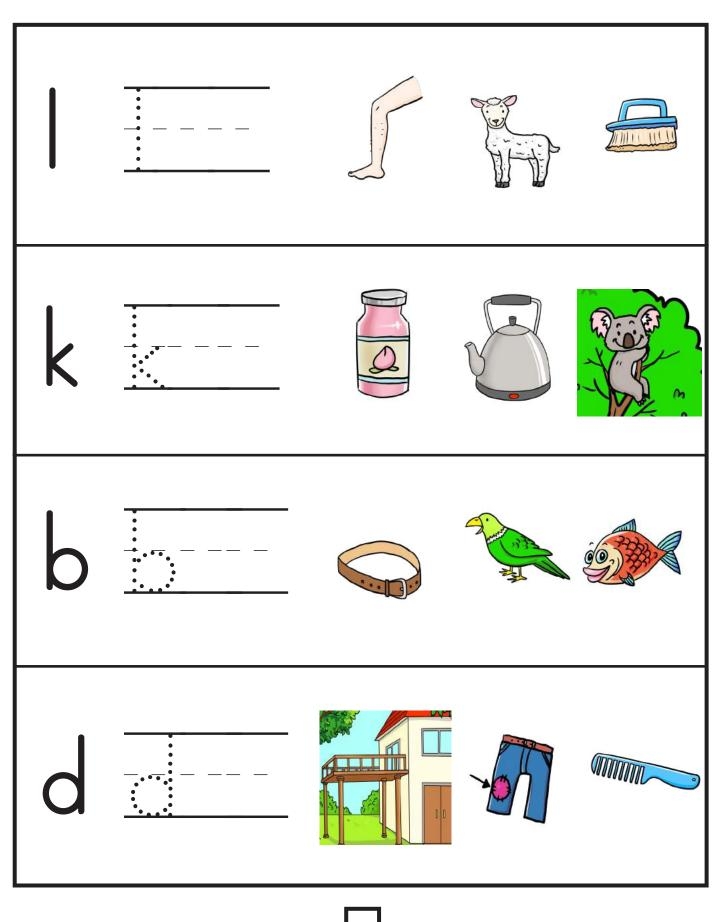


										1-	- An			
е	E	e	С	е	В	R	i	0	а	A	Ρ	р	a	D
Ε	D	E	С	E	В	Y	Τ	r	g	R	f	У	u	g
е	F	е	D	E	е	В	s	A	F	U	0	D	f	D
Ε	D	Ε	С	D	Ε	Ε	e	E	е	е	Ε	Ε	e	е
е	D	e		р	f	b	с	u		q	\sim	g	+	E
Ε	·I	E	e	E	E	E	e	e	е	E	Ε	E	e	e
е	с	D	D	\vee	0	+	D	a	D	g	D	р	F	S
Ε	e	E	e	e	E	е	с	X	h	g	С		0	d
	р	С	с	С	с	Ε	С	с	f	d	d	i	P	z
Ε	e	Ε	е	е	n	Ε	e	D	у	n	n	b	a	с
е	s	с	В	+	r	g	е	e	e	E	Ε	е	E	E
е	g	d	i	n	s	S	G	D	р	m	d	k	J	е
E	a	f	0	е	е	Ε	E	е	e	E	Ε	е	E	е
е	В	+	Z	E	D	b	a	р	р	Ι	i	d	0	z
е	E	е	Ε	Ε	с	В	+	0	0	Y	b	D	a	Н



Phonics Garden Name:	Date:	
PhonicsGarden.com		

In each row, circle the picture that starts with the same letter you hear on the left.



HOMEWORK




Date:_

Write and Draw Sight Words

1. Look at the sight word, trace the dotted lines, then write it yourself! Finish the sentence below.






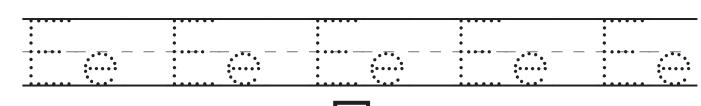
HOMEWORK

2. Draw things that you can help with.



Say the name of each picture. Listen for the sound that "E" makes. Where do you hear the sound? Is it in the beginning, middle or end? Color in the box you hear the /e/ sound in.



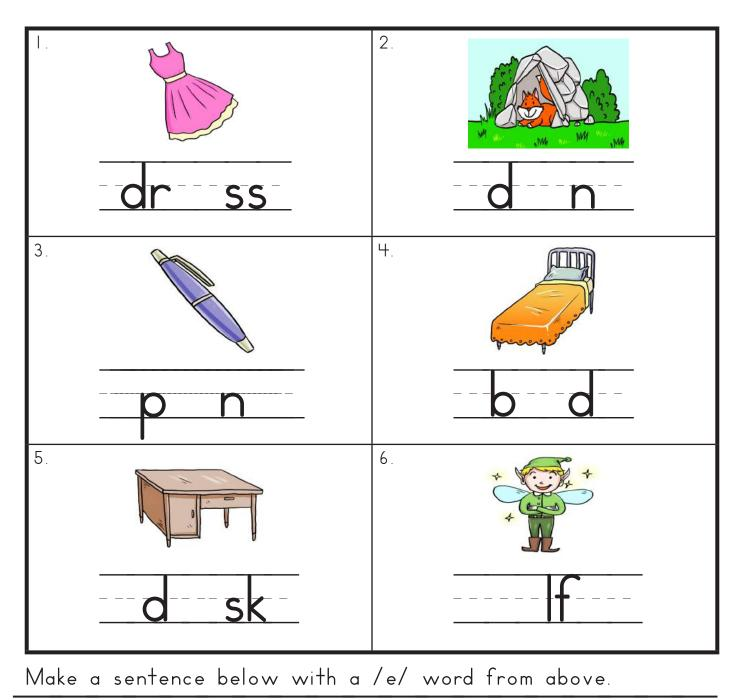


HOMEWORK



Date:

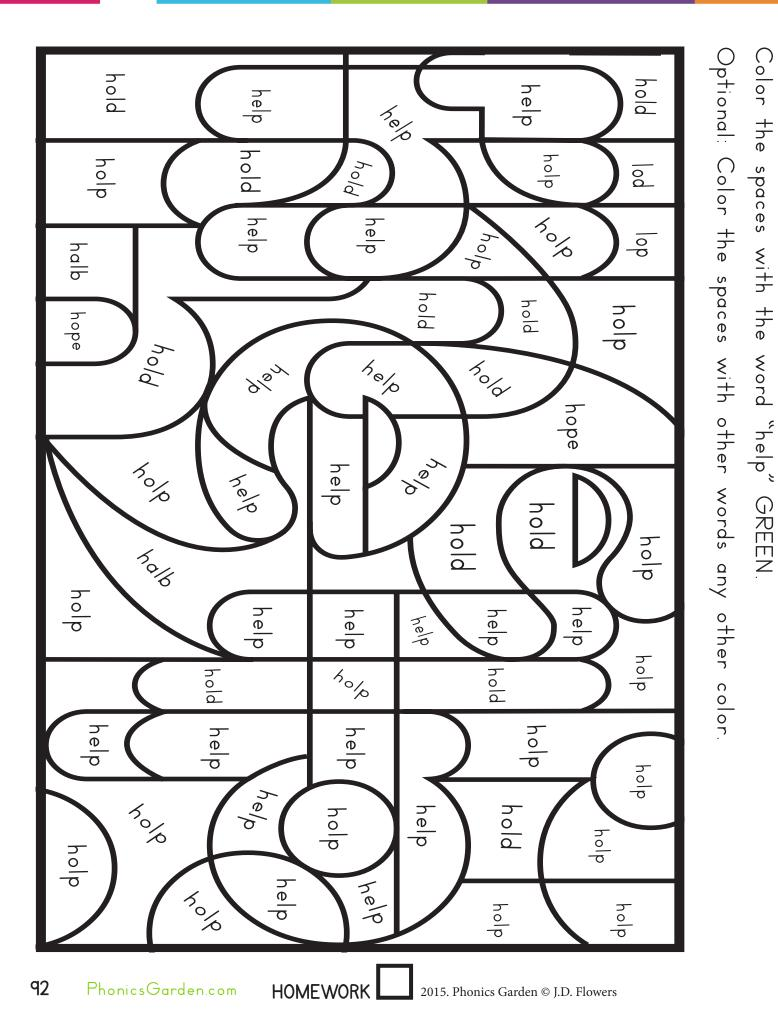
Write an /e/ in the blank under the pictures that contain the letter "e".



HOMEWORK

_ _ _ _ _

Date:_



Color the spaces with the word "ten" RED



--+



tin tin

ten

tin

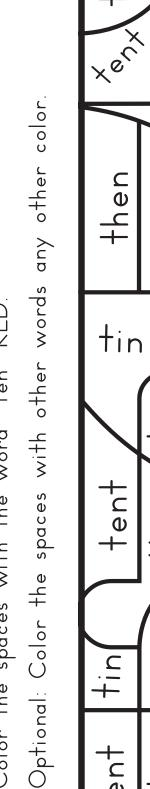
ten

den

den

ten

tin



then

tin

tent

tent

den

then

den

then

den

then

tent

tent

tent

tent

then

--+

ten

(Jox

____ +___

×°

her

ten

tin

_____ _____

ten

ten

xer

uəp

den

den



then

tent

then

then

then

tent

tent

tent

tin

--+

den

+in

--+

y op

tin

den

uəp

tent

ten ten

den

ent

then

den



Date:____

