

23

Uppercase Letters

Writing the letter T



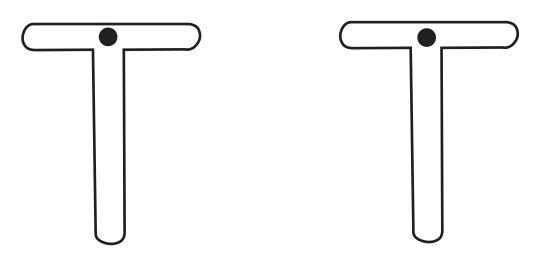
1 TABLE

The tiger is under the table.

Draw another animal that can be on or under a table.

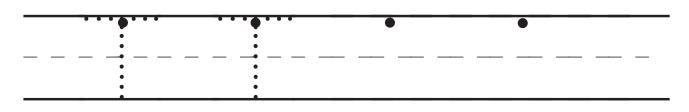


2 Draw a line from the black dot (



(3) Now trace the letter T on the lines below.

Then print the letter T yourself!



24

Lowercase Letters

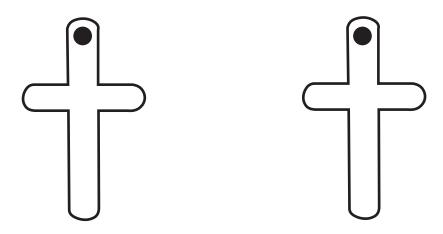
Writing the letter **†**



1 Circle the lowercase letter t in the sentence below. Then draw a picture of the sentence.

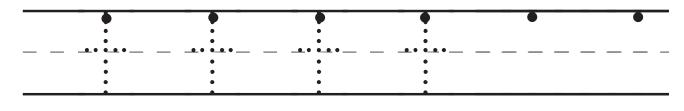
The tot has teeth.

2 Draw a line from the black dot (



3 Now trace the letter t on the lines below.

Then print the letter t yourself!

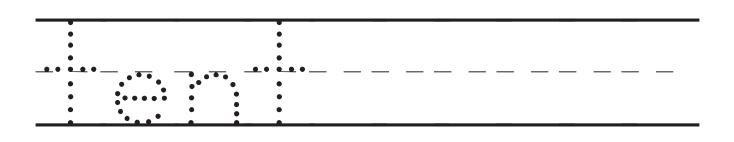


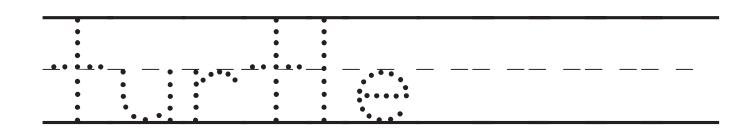
Phonics Garden.com PhonicsGarden.com		Date:
top		
+ -		
Tips -		
PhonicsGarden.com HOME	WORK 2015. Phonics Garden	n © J.D. Flowers 2


Here are some picture-words containing the sound /t/. Say the words and say the first sound of the words.				
			10	
		8		

turkey, tape, tank, tube, turtle, tap, tin, tent, ten, time, tug

Trace the words below containing the sound /t/.







Write the letter T in the space below.

Circle all the letter T in the words below.



____ <u>a</u> <u>p</u> top

tap the tip to two

Draw other things that have the /t/ sound in their names.

Circle all the letter T you can find.

Then count them and write you answer below.

Twinkle, twinkle, little star,


How I wonder what you are.


Upabove the world so high,


Like a diamond in the sky.

Twinkle, twinkle, little star,

How I wonder what you are.







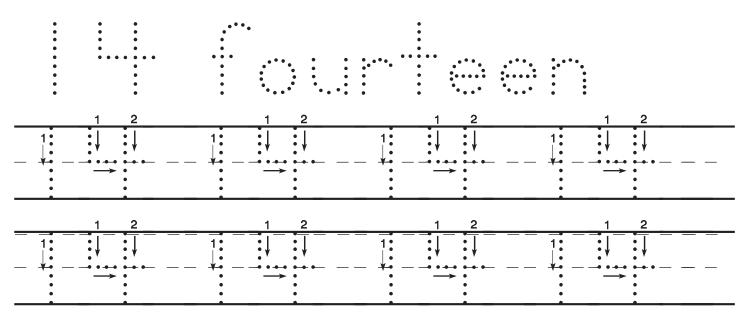




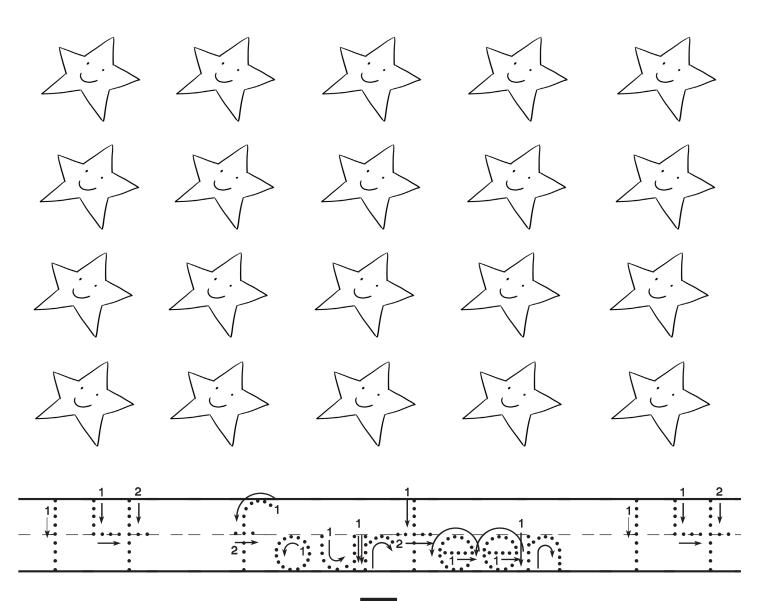


How many Tt's did you find?

_	_	_	_	_	_



Count_and color_14 stars below.



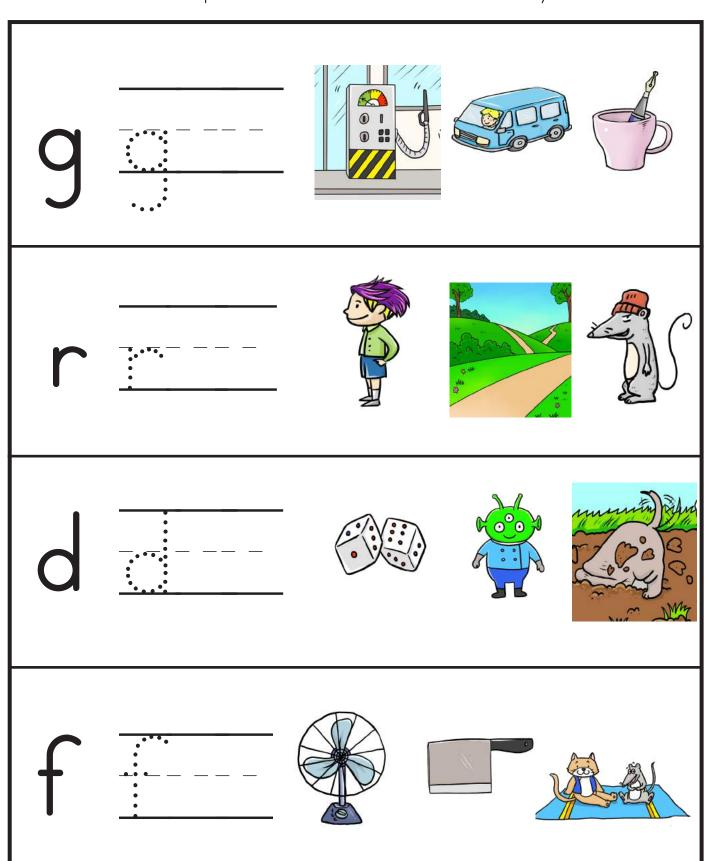
PhonicsGarden.com

Phonics				
Garden	Name:		Date:	
Phonics Garden cor				_

Help the turtle get to the cup of tea. Draw a path from the turtle to the tea by following the letter T.


PO 1	2. C									J				
200	7	f	+	S	Ι	j	+	\vdash	+	\vdash	+	+	\vdash	+
f	n	>	\vdash	r	j	d	Τ	r	<u></u>	g	u	У	k	+
Ν	У	S	+	S	H	T	+	j	H	+	H		0	Т
Κ	а	С	+	f	+	L	k	М	+	Α	+	i	g	+
Ε	G	r	T	р	+	J	У	q	+	S	+	Η	h	+
D	J	0	+	۲	7	+	\dashv	٦	<u> </u>	٦	Τ	+	+	\top
С	С	Р	H	f	u	u	Τ	i	+	S	r	i	u	S
0	\ \	r	+	+	\top	+	+	а	+	\top	+	+	Т	+
	В	9	j	E	W	j	0	Ν	f	R	W	L	р	+
р	а	С	J	W	r	Н	р	i	У	С	n	0	0	\Box
+	Т	+	+	Τ	+	T	+	Τ	+	Τ	+	+	T	+
\Box	0	D	r	i	q	Α	р	S	В	W	X	f	i	g
+	q	u	Τ	+	+	Τ	+	Τ	+	Τ	+	+	е	f
Τ	W	0	+	У	Z	×	а	Z	р	h	J	+	f	Z
T	+	Т	T	E	<u> </u>	5	+	T	+	T	+	T	u	Е
						D)							

In each row, circle the picture that starts with the same letter you hear on the left.



Write and Draw Sight Words

I. Look at the sight word, trace the dotted lines, then write it yourself!





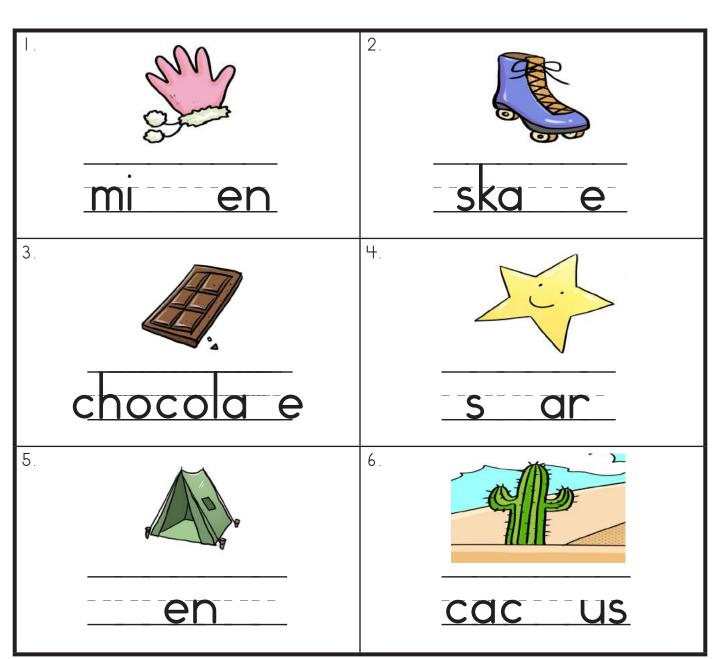
There are tots.

2. Draw what other things with Tt that are small.

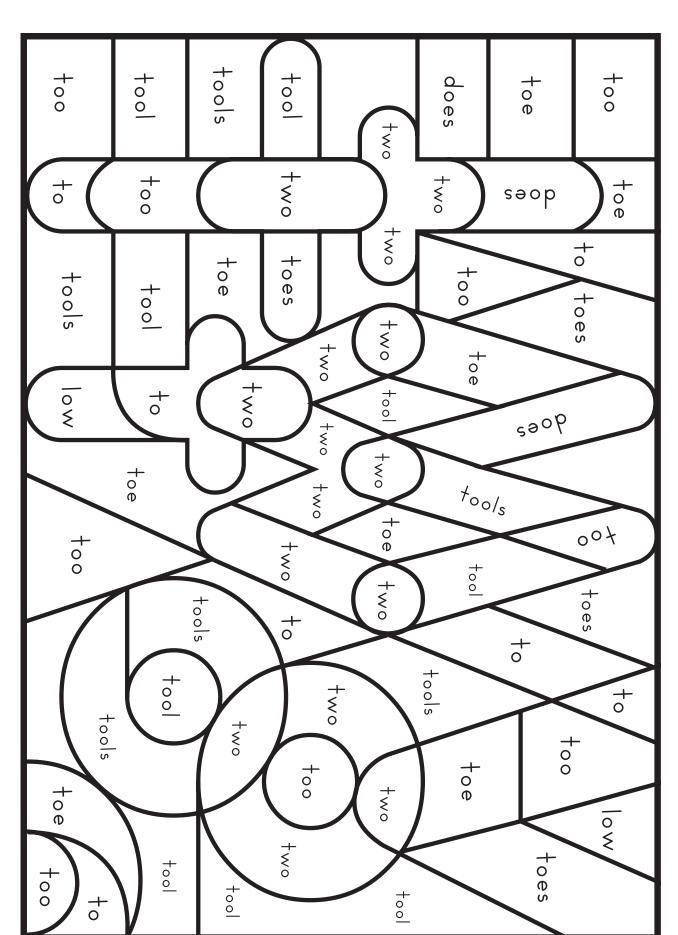
Phonics		
Garden Name:	Date:	
PhonicsGarden.com		

Say the name of each picture. Listen for the sound that "T" makes. Where do you hear the sound? Is it in the beginning, middle or end? Color in the box you hear the /T/ sound in.

Write a /t/ in the blank under the pictures that contain the letter "t".

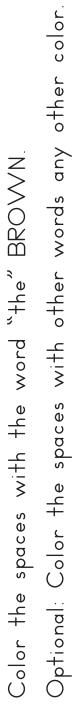


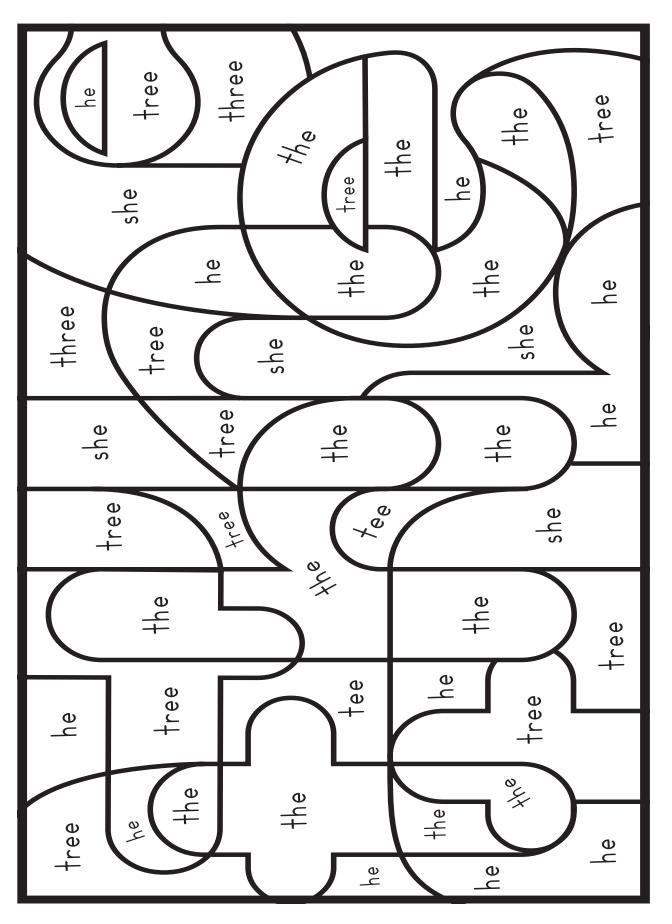
Make a sentence below with a /t/ word from above.



Optional: Color the spaces with other words any other color.

Color the spaces with the word "two" YELLOW





Find and color the letter /Tt/, and pictures that start with the letter /Tt/.